

PROJECT.		
QTY	ITEM NO.	

The New Bymbol of Innovacion

Four Solid Half Door Freezer



J4SFF-40B 40 cu.ft., 4 half doors



Stainless steel interior & exterior standard! Energy-saving half door design! Convenient low box height - without sacrificing interior storage space!

STANDARD FEATURES:

- Capillary tube
- CFC-free R-404a Refrigerant
- 2 Epoxy-Coated Wire Shelves per Door
- Snap-In Magnetic Door Gaskets
- 6' Cord & Plug

- 5" Casters
- Foamed-in-place Polyurethane Insulation
- Fully Coved Interior Corners
- Energy-Saving Half Door Design
- Door Locks Standard

- Top-Mounted Compressor & Evaporator Coil
- Electric Condensate Evaporator
- Exterior Digital Temperature Control
- Interior Light
- Assembled in the USA

MATERIALS:

INTERIOR: 304 series stainless steel interior for durability and appearance.

Epoxy-coated wire shelves.

EXTERIOR: Stainless steel cabinet and doors.





DIMENSIONAL DATA (FREEZERS):												
Model No. J2SFF-21B	L 29.1	D 32.5	H 76.2	Half Doors 2	Cu.Ft. 20	Shelves 4	H/P 1/2	Volt 115/60/1	Amp. 6.1	NEMA 5-20P	Ship Wt. 360	
J4SFF-40B	49.6	32.5	76.2	4	40	8	3/4	115/60/1	12.1	5-20P	525	
J6SFF-61B	74.8	32.5	76.2	6	61	12	3/4, 1/2	220/60/1	7.9		750	



J4SFF-40B

Description: Four solid half door freezer, 40 cu. ft

Features & Benefits

Stainless steel interior and exterior for greater durability, construction and appearance.

Self-contained top mounted refrigeration system and high humidity coated fin coil evaporator.

• Holds -10° F to 10° F as freezer

Automatic interior light.

Exterior LED temperature display with digital controls. Temperature setting is easy, fast and accurate.

Micro-controller with adjustable temperature variance, automatic defrost intervals, setpoint limits, and parameter locking functions.

2.5" thick, foamed-in-place polyurethane high density insulation.

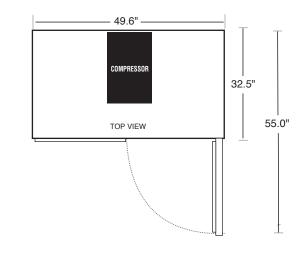
8 adjustable epoxy-coated steel wire shelves. 5" casters standard. Easy mobility and installation.

Convenient and energy-efficient half-door design.

Heavy-duty overall construction for high-volume, constant duty operation.

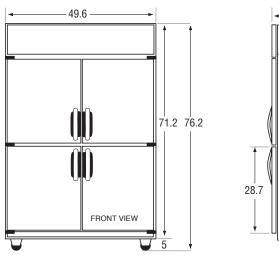
Adjustable tension spring loaded doors.

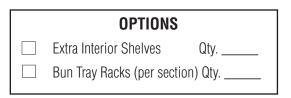
Electric condensate evaporator - no floor drain required!



32.5

SIDE VIEW





General Information Cubic Ft.: 40 Half Doors: 4 **Exterior:** Stainless **Interior:** Stainless **Shelf Size:** 24.5" x 22" Unit Weight: 495 lbs. Ship Weight: 525 lbs.

Technical Data

Volts: 115

Refrigerant: R-404a **Start Amps:** 18.15 **Run Amps:** 12.10 Horsepower: 3/4

Cord Length: 96 in.

#Compressors: 1 SPECIFICATIONS SUBJECT TO CHANGE WITHOUT NOTICE