JDF-2S Lit Door

Height: 33.4" Width: 10.5" Depth: 27.3" (84.8cm) (26.7cm) (69.3cm)



- Patented High Intensity Mixing System delivers consistent quality beverages in the cup - cup after cup, from the top of the cup to the bottom of the cup
- Quick dispense with 1.0 to 1.5oz (29.6 to 44.4mL) per second flow rate
- 7" (17.8cm) cup clearance
- Both push and hold dispense and optional single size portion control dispense available in the same dispenser
- One dispenser delivers both frozen and ambient concentrate products to maximize profitability by providing greater flexibility in product offerings
- · Service friendly design makes set up and maintenance simple
- Burst Capacity: At rate of one 12 oz drink/min, 70 drinks before exceeding 41°F (75°F ambient and 75°F incoming water temp)
- Pumps and Mixes most 2+1 to 11+1 concentrates accurately and consistently, including 4+1 and 5+1 high viscosity concentrates
- LED lighted door graphics bring high visibility to front-of-house applications
- Iced Coffee Graphic

Agency:





Specifications

Product #: 37900.0009 **Door:** Lit

Flavors: 2 Flavors Refrigerant: R-134A

Water Access: Plumbed Ice Bank: 8.00 lbs (3.629 kgs)

Finish: Black Dispense: Push Button

Electrical & Capacity

Volts*	Amps	Watts	Cord Attached	Plug Type	8oz cups/hr 236ml cups/hr	Input H ² O Temp.	Phase	# Wires plus Ground	Hertz
120	4.5	540	-	-	-	60°F (15.5°C)	1	2	60

"When a BUNN is machine rated 120/208-240V, 120/208V or 120/240V, the higher voltage is the supply voltage needed to power the machine. The 120V is there to supply power to some components rated 120V in the machine, but it is not the supply voltage and would not power the machine if the machine is marked with the before mentioned ratings.

Plumbing Requirements

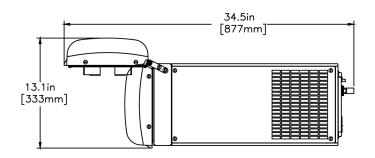
	PSI kPa		Fitting Supplied	Water Flow Required (GPM)				
	20-100 138-689		3/8" Male Flare Fitting	-				

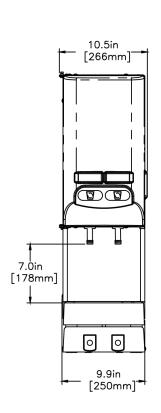
CAD Drawings

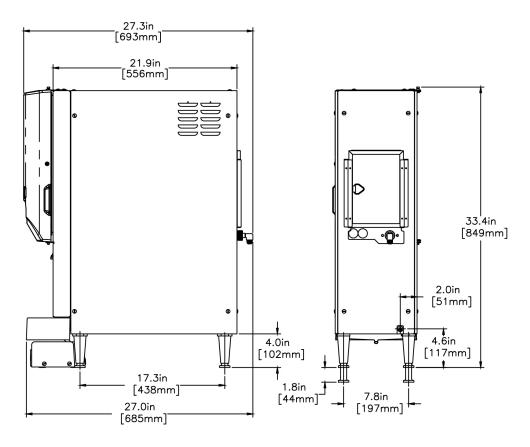
Additional Features

2D	Revit	KLC
•		









Unit				Shipping				
	Height	Width	Depth	Height	Width	Depth	Weight	Volume
English	33.4 in.	10.5 in.	27.3 in.	43.7 in.	22.8 in.	30.5 in.	115.260 lbs	17.543 ft³
Metric	84.8 cm	26.7 cm	69.3 cm	111.0 cm	57.8 cm	77.5 cm	52.282 kgs	0.497 m³



Related Products & Accessories: JDF-2S Lit Door(37900.0009)





CVRSN JDF-4

Product #: 33699.0001



CONTAINER ASSY, REFILLABLE

Product #: 39302.0000



KIT, HOSE ASSY-PUMP JDF-2S/4S

Product #: 39690.0000





Serving & Holding Options: JDF-2S Lit Door(37900.0009)

Serving and Holding selections are currently unavailable. Please contact your sales representative to find out more information.

