

GLO-RAY® HEATED STONE SHELVES

Models GRSSR-16, -18, -20 GRSS-2418, -3018, -3618, -4818, -6018, -7218 GRSSB-2418, -3018, -3618, -4818, -6018, -7218 GRSSR20-DL77516

The Hatco Glo-Ray Heated Stone Shelf has a blanket-type foil element to create a uniform heat across the entire Swanstone™ surface, an NSF-approved food-safe material. Adjustable thermostat controls allow surface temperature to range from 100° to 200°F (38°-94°C).

FLEXIBILITY

Ideal for use on buffet lines and hors d'ouevre displays, these unique foodwarmers are available in portable and built-in models, and in four Decorative Stone colors to match or compliment any display area. They feature a thermostatically-controlled heated base to help hold your food hot and delicious.

Built-in models include a remote box with a 3' (914 mm) conduit. Portable units come with a 6' (1829 mm) cord and plug.

QUALITY

The following features assure the finest performance for years to come:

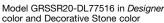
- Hatco Heated Stone Shelves are NSF approved food-safe materials, available in portable and built-in models.
- Four Decorative Stone colors for the shelf: Gray Granite, Bermuda Sand, Night Sky, and Sawgrass.
- Six Designer colors for the GRSSR20-DL77516 lamp.
- Every Heated Stone Shelf features a thermostatically-controlled heated base to help hold your food hot and delicious.

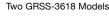
NOTE: For any size GRSSB, the next larger size GRA, GR2A, or GR3 will fit over the top. For example, a GRSSB-3018 will require a GRA-36, a GR2A-36, or a GR3L-35. The GRA and GR3 will have a tight fit to the frame of the base. The GR2A will have approximately a 4" (102 mm) space.



Model GRSSR-20









Model GRSSB-3018 and stainless steel strip shown below Model GR3L-41 Heated Glass Overshelf with accessory breath protectors

GRSSB Countertop Cut-Out Dimensions

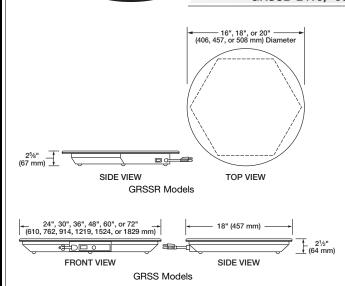
Model	Minimum Width	Maximum Width	Minimum Depth	Maximum Depth
GRSSB-2418	24½" (622 mm)	24¾" (629 mm)	18½" (470 mm)	18 ³ / ₄ " (476 mm)
GRSSB-3018	30½" (775 mm)	30¾" (781 mm)	18½" (470 mm)	18 ³ / ₄ " (476 mm)
GRSSB-3618	36½" (927 mm)	36¾" (933 mm)	18½" (470 mm)	18 ³ / ₄ " (476 mm)
GRSSB-4818	48½" (1232 mm)	48¾" (1238 mm)	18½" (470 mm)	183/4" (476 mm)
GRSSB-6018	60½" (1537 mm)	60¾" (1543 mm)	18½" (470 mm)	18 ³ / ₄ " (476 mm)
GRSSB-7218	72½" (1842 mm)	72¾" (1848 mm)	18½" (470 mm)	18 ³ ⁄4" (476 mm)



HATCO CORPORATION P.O. Box 340500 Milwaukee, WI 53234-0500 U.S.A. (800) 558-0607 • (414) 671-6350 • Fax (800) 543-7521 • Int'l. Fax (414) 671-3976 www.hatcocorp.com • E-mail: equipsales@hatcocorp.com



GLO-RAY® HEATED STONE SHELVES Models GRSSR-16, -18, -20 GRSS-2418, -3018, -3618, -4818, -6018, -7218 GRSSB-2418, -3018, -3618, -4818, -6018, -7218 GRSSR20-DL77516



SPECIFICATIONS Round Models

Model	Watts	Amps	Diameter	Shipping Weight
GRSSR-16	250	2.1	16" (406 mm)	15 lbs. (7 kg)
GRSSR-18	325	2.7	18" (457 mm)	15 lbs. (7 kg)
GRSSR-20	400	3.3	20" (508 mm)	20 lbs. (9 kg)

Round Model with Display Lamp

Model	Watts	Amps	Width	Shipping Weight
GRSSR20-				
DL77516	650	5.4	20" (508 mm)	40 lbs. (18 kg)

Portable Models

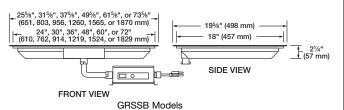
Model	Watts	Amps	Width	Shipping Weight
GRSS-2418	635	5.3	24" (610 mm)	22 lbs. (10 kg)
GRSS-3018	780	6.5	30" (762 mm)	27 lbs. (12 kg)
GRSS-3618	930	7.8	36" (914 mm)	32 lbs. (15 kg)
GRSS-4818	1270	10.6	48" (1219 mm)	44 lbs. (20 kg)
GRSS-6018	1560	13.0	60" (1524 mm)	54 lbs. (25 kg)
GRSS-7218	1860	15.6	72" (1829 mm)	64 lbs. (29 kg)

Built-in Models

Model	Watts	Amps	Width	Shipping Weight
GRSSB-2418	635	5.3	24" (610 mm)	27 lbs. (12 kg)
GRSSB-3018	780	6.5	30" (762 mm)	32 lbs. (15 kg)
GRSSB-3618	930	7.8	36" (914 mm)	37 lbs. (17 kg)
GRSSB-4818	1270	10.6	48" (1219 mm)	54 lbs. (25 kg)
GRSSB-6018	1560	13.0	60" (1524 mm)	64 lbs. (29 kg)
GRSSB-7218	1860	15.6	72" (1829 mm)	74 lbs. (34 kg)

Temperature Range: 100°-200°F (38°-94°C).

34½" (876 mm) 16" (406 mm) 16" (406 mm) FRONT VIEW Model GRSSR20-DL77516



DIMENSIONS

GRSSR-16, -18, -20: 16", 18", 20" Dia. x 25%"H (406, 457, 508 x 67 mm).

GRSSR20-DL77516: 20"W x 22½"D x 34½"H (508 x 572 x 876 mm).

GRSS-2418, -3018, -3618, -4818, -6018, -7218: 24", 30", 36", 48", 60", or 72" W x 18"D x 2½"H (610, 762, 914, 1219, 1524, or 1829 x 457 x 64 mm).

GRSSB-2418, -3018, -3618, -4818, -6018, -7218: 255%", 315%", 375%", 495%", 615%", or 735%"W x 195%"D x 21/4"H (651, 803, 956, 1260, 1565, or 1870 x 498 x 57 mm).

Cutout Dimensions: (Width - 11/8") W x (Depth - 11/8") D (Width - 29 mm x Depth - 29 mm).

VOLTAGE

120 volts, single phase only, (uses NEMA 5-15), (GRSS-6018, GRSS-7218, GRSSB-6018, and GRSSB-7218 use NEMA 5-20P).

CORD LOCATION

GRSSR Models and GRSSR20-DL77516: Back side on base. GRSS Models: Center of side with switch. GRSSB Models: End of remote enclosure.

PLUG CONFIGURATIONS



☐ Flush Mount Control Box with Lighted Power Switch (GRSSB models only)

ACCESSORIES

☐ Curved Swanstone[®] Cutting Board with Gravy Ring (GRSSR models and GRSSR20-DL77516 only)

OPTIONS (NOT FOR RETROFIT)

- Decorative Stone Colors: Gray Granite, Bermuda Sand, Night Sky, Sawgrass
- Designer Colors: Warm Red, Black, Gray Granite, White Granite, Navy Blue, Hunter Green (Flush Mount Bezel only)
- Designer Colors: Warm Red, Black, Gray Granite, White Granite, Navy Blue, Hunter Green (GRSSR20-DL77516 Lamp only)

PRODUCT SPECS

Heated Stone Shelf

The Heated Stone Shelf shall be a Glo-Ray® Modelas manufactured by the Hatco Corporation, Milwaukee, WI 53234 U.S.A. With 24/7 service (U.S. and Canada only), the Heated Stone Shelf shall be rated atwatts,volts, andinches (millimeters) in overall width. It shall consist of food-safe material, thermostatically-controlled heated base, and a 6' (1829 mm) cord with plug attached (portable models) or remote box with 3' (914 mm) conduit (GRSSB models only).

With 24/7 service, the Heated Stone Shelf with Display Lamp shall be rated at ...watts, ... volts, andinches (millimeters) in overall width. It shall consist of a food-safe material, thermostatically-controlled heated base, and a 6' (1829 mm) cord with plug attached. The Lamp shall beinches (millimeters in overall length and beinches (millimeters away from the shelf. It shall consist of a

powdercoated vented lamp shade with heat bulb and mounting.

HATCO CORPORATION P.O. Box 340500 Milwaukee, WI 53234-0500 U.S.A. • (800) 558-0607 • (414) 671-6350 Fax (800) 543-7521 • Int'l. Fax (414) 671-3976 • www.hatcocorp.com • E-mail: equipsales@hatcocorp.com