

WE RAISE THE BAR. WE SET THE STANDARD.

Project

Item Number

Quantity



GL50/GL80/GL120 GREENLINE Spiral Mixers

Models:

- SILSO: 72 QUART (68 LITER) SPIRAL MIXER
- SL80: 137 QUART (130 LITER) SPIRAL MIXER
- SIL120: 180 QUART (170 LITER) SPIRAL MIXER

Features:

- Stainless steel bowl, spiral dough hook, and shaft
- Uses one motor instead of two giving an energy savings around 25% per work cycle
- Has two speeds and reverse capabilities all with one motor
- Control board has separate timers for 1st and 2nd speed
- Mixer is equipped with built in castors and leveling feet for easy positioning and set-up
- Safety switches protect operator from injury if bowl lid is open
- Powerful belt drive provides low vibration, low noise, and economical maintenance for years of reliable service





Dough Capacity:

GL50: 110lb (50kg) GL80: 176lb (80kg) GL120: 265lb (120kg)

Bowl: 1st speed: 8rpm 2nd speed: 16rpm

Dough hook: 1st Speed: 95rpm 2nd Speed: 190rpm

Standard Accessories:

- Stainless steel bowl
- Stainless steel dough hook



• One year, on-site parts and labor



Univex Corporation www.Univexcorp.com 3 Old Rockingham Rd Salem, NH 03079 United States of America TEL: (800)258-6358 INTL TEL: (603)893-6191 FAX: (800)356-5614 INTL FAX: (603)893-1249

Univex Corporation

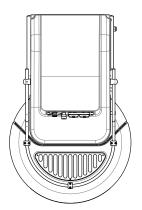


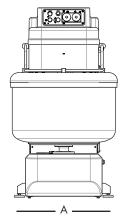
WE RAISE THE BAR. WE SET THE STANDARD.

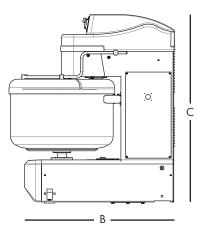
GREENLINE Spiral Mixer

GL50/GL80/GL120

Line drawing is the GL120						
	GL50	GL80	GL120			
А	21 1/2" (54.4cm)	27 7/8" (70.8cm)	31" (78.6cm)			
В	19 3/4" (50.1cm)	27" (68.5cm)	28 5⁄8" (72.5cm)			
С	46 5/8" (118.3cm)	51 3/8" (130.3cm)	54 7/8" (139.2cm			
D	34 1/4" (86.9cm)	44 5⁄8" (113.2cm)	48 1/8" (122cm)			







Electrical Information (60Hz)					
Model	Voltage	Phase	hp(kW)	Amps	
GL50	220	3	3.5 (2.6)	14	
GL50 Optional Voltage	220	1	3.5 (2.6)	28	
GL50 Optional Voltage	400	3	3.5 (2.6)	8.14	
GL80	220	3	6 (4.5)	23.8	
GL80 Optional Voltage	400	3	6 (4.5)	14.1	
GL120	220	3	8.3 (6.1)	27.2	
GL120 Optional Voltage	400	3	8.3 (6.1)	19.1	



GL50: GL80: GL50: L15-20-P GL80: L16-30-P GL120: Hard Wire With Shutoff

Transmission: Heavy duty low noise and low vibration belt drive.

Bowl Guard: Swings open for full access to bowl. Guard must be closed for mixer operation.

Controls: Control panel with digital timers. Separate timers for high and low speed. Security key for manual use. Bowl reverse direction switch.

Shipping Information				
Model	Net Weight	Net Weight Shipping Weight Overall Dimensions		
GL50	495 lbs. (224.5Kg)	605 lbs. (274.4Kg)	59" (149.9cm) H x 31" (78.7cm) W x 32" (81.3cm) D	
GL80	728 lbs. (330.2Kg)	838 lbs. (380.1Kg)	67" (170.2cm) H x 31" (78.7cm) W x 50" (127cm) D	
GL120	1,080 lbs. (489.9Kg)	1,190 lbs. (539.8Kg)	67" (170.2cm) H x 33" (83.8cm) W x 53" (134.6cm) D	



Univex Corporation www.Univexcorp.com

3 Old Rockingham Rd Salem, NH 03079 United States of America

TEL: (800)258-6358 INTL TEL: (603)893-6191 FAX: (800)356-5614 INTL FAX: (603)893-1249