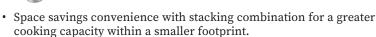


# 2-ASC-4G/STK

## **The Platinum Series**

#### **Stacked Gas Convection Ovens**





- Superior baking and roasting capability with the patented, transverse-flow burner system that prevents any need to rotate pans in order to cook evenly.
- 50,000 BTU burner enhances the even distribution of heat for rapid heat recovery and maximum efficiency.
- The controlled velocity of convected air is exclusive to the Platinum Series and prevents the possibility of product damage from high velocity air movement.
- 1/2" rear gas connection with combination gas pressure regulator and safety solenoid system.
- · Electronic spark ignition system.
- An exclusive, lowered flue exit maximizes the utilization of flue heat prior to discharge from the oven.
- A dependent 60/40 door system includes solid stainless steel doors and a double pane thermal window door to view the lighted oven interior.
- Doors open beyond a 120° angle for easier loading; include a springloaded, bronze roller assembly to provide a positive, pressure-lock seal; and a heavy-duty door hinging system.
- Durable, low maintenance stainless steel door gaskets.

Each Platinum Series gas convection oven features solid welded construction and an angle iron frame. Oven interiors are constructed of porcelain enamel with coved corners, and a heavy duty, 14 gauge bottom liner. Each oven includes six (6) chrome plated wire shelves with 2 removable side racks and 12 shelf positions spaced at 1-3/4" (43mm). The transverse-flow burner system generates a total connected energy load of 50,000 BTU's per hour and is furnished with a heavy-duty, 3/4 hp, two-speed fan motor. Control includes a 100°F to 500°F (38°C to 260°C) thermostat; and a 60-minute count-down timer. The control features an oven cool-down function, oven-ready indicator light, and an audible signal when time has expired. Oven combination includes stacking hardware, vent and gas plumbing kit, direct venting kit, rear panel and 6" (152mm) legs with bullet feet.

□ **2-ASC-4G/STK:** Two stacked ovens with manual control, porcelain enamel interior

□ 2-ASC-4G/STK/e: Two stacked ovens with electronic control and food probe, porcelain enamel interior



# c (INTERTEATION US

#### **Factory Installed Options**

- Gas Type Choices ☐ Natural
  - □ Propane
- Door Choices
- ☐ Window, standard
- □ Solid, optional
- Electrical Choices
- Interior Choices
  - □ Porcelain, standard
  - ☐ Stainless Steel, optional

- · Leg Choices
  - □ 6" (152mm) Seismic Feet, standard [5003795]
  - ☐ 6" (152mm) Bullet Feet, optional [5003794]
  - ☐ 6" (152mm) Caster Set, optional [5003790]
- Security Device for correctional facility use order for each oven
- ☐ Optional base package: Includes security back panel, door locking hasp (pad lock not included), security screw package, security control cover [5020687]
- □ Direct Vent Kit: to vent directly to outside, increases height by 8" (203mm) [5012618]



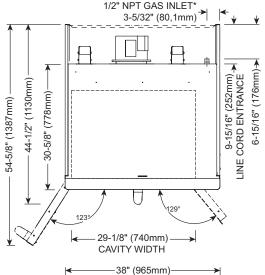
W164 N9221 Water Street • P.O. Box 450 • Menomonee Falls, Wisconsin 53052-0450 • U.S.A. Phone: 262.251.3800 800.558.8744 U.S.A./CANADA Fax: 262.251.7067 800.329.8744 U.S.A. only www.alto-shaam.com

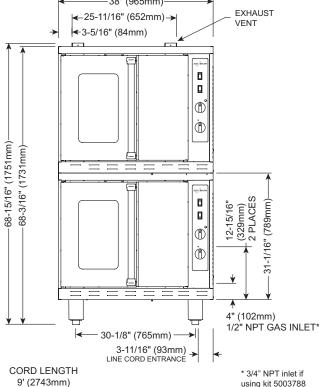




## 2-ASC-4G/STK

### **Stacked Gas Convection Ovens**





Dimensions H x W x D		
Overall exterior:	68-15/16" x 38" x 44-1/2" (1751mm x 965mm x 1130mm)	
Interior per oven:	24" x 29-1/8" x 25" (610mm x 740mm x 635mm)	

Gas (each oven): Gas type must be specified on order			
Connected energy load: 50,000 Btu/hr			
Manifold size: 1/2" NPT			
	<u>Natural</u>	<u>Propane</u>	
Manifold pressure:	5.0" W.C.	10.0" W.C.	
Minimum inlet pressure:	7.0" W.C.	11.0" W.C.	
Maximum connected pressure: 14.0" W.C.			

Electrical (ea	ach oven)			
v	Ph	Hz	A	kW
120	1	60	7.5	0.9
9' (2743mm) cord with plug included: NEMA 5-15P 📆				

Minimum Clearance Requirements					
	Combustible Surfaces	Non-Combustible Surfaces			
Back	0" (0mm)	0" (0mm)			
Left side	2" (51mm)	0" (0mm)			
Right side	2" (51mm)	2" (51mm)			
From grease producing equipment	6" (152mm)	6" (152mm)			
Recommended service access: 20" (508mm) Right					

#### **Installation Requirements**

- This appliance must be installed level and must not be installed in any area where it may be affected by steam, grease, dripping water, high temperatures, or any other severely adverse conditions.
- Mobile appliances must be installed with a flexible connector and secured to the building structure by means of a restraining device (not factory supplied).
- Hood installation is required (check local codes).

Product\Pan Capacity (each oven)		
	72 lb (33 kg) maximum – 45 qts (43 liters)	
12	2 (twelve): 18" x 26" x 1" full-size sheet pans	
Inclu	udes 6 chrome plated wire shelves with 2 removable	
side 1	racks and 12 shelf positions spaced at 1-3/4" (43mm)	

Accessories		Weight (each oven)	
Caster set (4) 6" (152mm) height for mobile stack applications		Net: 393 lb (178 kg)	Ship: 465 lb (211 kg)
	5003790	Plus approx. 20 lb (9kg) for stacking components (Net wt.)	
□ 2 rigid, 2 swivel w/brake		Crate dimensions:	45" L x 52" W x 75" H
☐ Rear enclosure panel, Stainless Steel			(1143mm x 1321mm x 1905mm)



W164 N9221 Water Street • P.O. Box 450 • Menomonee Falls, Wisconsin 53052-0450 • U.S.A. Phone: 262.251.3800 800.558.8744 U.S.A./Canada Fax: 262.251.7067 800.329.8744 U.S.A. only www.alto-shaam.com

