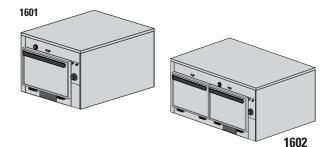


F.O.B Sedalia, Missouri 65301



OPTIONS:

- Enclosed base 6" high
- Cord and plug 8'
- Casters 5" polyurethane, 2 swivel w/brakes 2 rigid
- Push bar
- Bumpers stainless steel
- Door Panels laminated plastic
- Additional pair 3" angle slides
- Door locks
- Legs
- 440-480V Circuit
- Celsius thermometer in lieu of Fahrenheit
- 208V/1Ph; 208V/3Ph; 240V/1 PH; 240/3PH

AGENCY LISTING:



DUKE MANUFACTURING CO. 2305 N. Broadway St. Louis, MO 63102

800.735.3853 Toll Free 314.231.5074 Fax www.dukemfg.com SS-DM-00194-THM-21

Approval Stamp(s):

PRODUCT INFORMATION:

PROJECT:	
ITEM:	
QUANTITY:	

MODEL:

Thermotainer Food Holding Cabinets - "A" Series 9"H x 14"W x 23-1/2" D Compartments

- **1601** Reach-In 1 thermostat for 1 compartment , w/o legs
- **1601P** Pass-Thru 1 thermostat for 1 compartment, w/o legs
- **1602** Reach-In 1 thermostat for 2 compartments , w/o legs
- □ **1602P** Pass-Thru 1 thermostat for 2 compartments, w/o legs

BODY:

- Heavy gauge stainless steel, all panels except bottom
- Shell welded to interior
- Die-stamped compartment openings

DOORS:

- Stainless steel, die-stamped, embossed front
- Ribbed Interior
- Reinforced for mounting hardware
- Insulated with fiberglass
- Spring hinges die-stamped, with built-in-stop externally adjustable, completely concealed

COMPARTMENT:

- Heavy gauge stainless steel
- Rounded corners
- Stainless steel studs for angle slides at 3 levels
 - (2) removable, adjustable, stainless steel, 3" angled slide pairs
- Removable liner for inspection and maintenance
- ELECTRICAL CONTROLS: Recessed thermostat w/built-in On-Off switch
- Heat range 100° 300°
- Pilot lights
- Recessed connection box
- Thermostat, pilot lights set in removable access panel

DAMPERS:

- 2-position sliding type
- Controlled by push buttons
- Compartments individually controlled

INSULATION:

Body fully insulated with 1-1/2" fiberglass, doors with fiberglass.

HEATING ELEMENTS:

- Sheath type strip heaters, 120 Volt, 1 Phase
- Removable compartment for ease of access to heating elements.

SHORT FORM SPECIFICATIONS:

Duke Thermotainers Food Holding Cabinets. Models

1601/1601P constructed with one (1) compartment. Models **1602/1602P** to have two (2) compartments. Compartments $9^{"}H \times 14^{"}W \times 23 \cdot 1/2^{"}D$. Each compartment to have two (2) pairs of removable stainless steel slides. One thermostat for all compartments. $100^{\circ} - 300^{\circ}F$ heat range with dial thermometer. Built-in installation - allow 1/4" tolerance greater than body width.



22"

THERMOTAINER FOOD HOLDING CABINETS - "A" SERIES 9"H x 14"W x 23-1/2"D COMPARTMENTS

1601

1601P

Reach-In 1 thermostat for 1 compartments, w/o legs Pass-Thru 1 thermostat for 1 compartments, w/o legs

1602 1602P

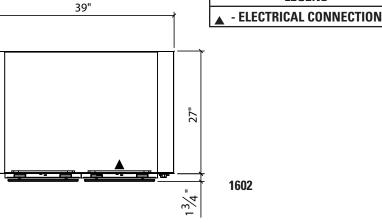
Reach-In 1 thermostat for 2 compartments, w/o legs Pass-Thru 1 thermostat for 2 compartments, w/o legs

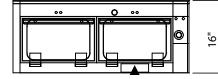
LEGEND

1601 27" 134

9

0





DIMENSIONS:

Model

1601 1601P 1602 1602P Freight Class: 100

	Width		Depth		Height		Comp. Depth		Cube ft.	Weight	
Model	in	cm	in	cm	in	cm	in	cm	crated	lbs	kg
1601	22	55.9	28-3/4	73.0	16	40.6	23-1/2	59.7	12.7	130	59.1
1601P	22	55.9	30-1/2	77.5	16	40.6	25-1/2	64.8	13.2	130	59.1
1602	39	99.1	28-3/4	73.0	16	40.6	23-1/2	59.7	20.0	225	102.3
1602P	39	99.1	30-1/2	77.5	16	40.6	25-1/2	64.8	21.1	225	102.6

ELECTRICAL SPECIFICATIONS: (Consult factory for 3-phase electrical requirements and other options.)

Connected Load		1601/1601P	1602/1602P
750 watts	Capacity	1	(6) 12" x 20" x 2" pans or (4) 12" x 20" x 4" pans or
750 watts	w/standard slides		(2) 12" x 20" x 8" pans
1125 watts			
1125 watts			

1601 Reach In - hinged doors on front only

1601P Pass Thru - hinged doors on front & back for pass-thru service

1602 Reach In - hinged doors on front only

1602P Pass Thru - hinged doors on front & back for pass-thru service

DUKE MANUFACTURING CO. 2305 N. Broadway St. Louis, MO 63102



800.735.3853 Toll Free 314.231.1130 In Missouri 314.231.5074 Fax www.dukemfg.com