

"Your Solutions Partner"

Specifications

F.O.B Sedalia, Missouri 65301



OPTIONS:

- ☐ 3 bar tray slides 3BTS-FX/HD
- Individual valves
- ☐ Sliding doors A328-xPG/xSS
- Door locks
- □ Serving shelves w/glass protector panels A956-460 x
- ☐ Glass display shelves A98x
- □ Self Service Canopies TS530-xx, TS530-xx-1SN
- ☐ Buffet shelves A83x
- ☐ Adapter panels A31, A32, A33
- ☐ Telescope and flat covers 546, 548
- ☐ Insets 521 thru 524
- ☐ Stainless steel carving boards A442-xS/A445-xS
- ☐ Wood carving boards A442-xW/A445-xW
- ☐ Stainless steel dish shelf A441-xS
- ☐ Solid tray slides SOLID FX/HD
- ☐ Kick plates
- ☐ 3 phase wiring
- ☐ 6 ft.Cord and plug ACORD
- □ 5" casters, 2 swivel w/locks AACA-SW
- ☐ Drop brackets on tray slide AHD-BRKT-3BTS
- ☐ Drop brackets on carving board AHD-BRKT-CB
- Diop brackets oil carving board And-Brk1
- ☐ Veneered plastic laminate panels on body
- Duplex outlet inside base
- Omit bottom shelf
- ☐ Heat-in-Base module HTD-BASE-M
- ☐ Tier of stainless steel angle sides

AGENCY LISTINGS:



DUKE MANUFACTURING CO. 2305 N. Broadway St. Louis, MO 63102

800.735.3853 Toll Free 314-231-1130 In Missouri 314.231.5074 Fax www.dukemfg.com

App	oro	val Stamp	(s):					
PRO ITE	OJE(M:		TION:					
Aeı		erv Serving d Units - Elec	•					
		E302-25 E303-25 E304-25 E305-25	3 top op 4 top op	2 top openings 3 top openings 4 top openings 5 top openings				
TOP): =		0 Series stainless openings - 12" x 2					
HEA	T CC	Infinite switch Heavy gauge 750, 900 or 1	: 0, 208, or 240 volt of for each sealed h stainless steel lin 200 watt element or manifolded to br	not food er with o in each	well with drain drain, 6-1/2" deep compartment			
BOD'		ot arin or stainle	es stool					
		nt grip or stainless steel ice of (12) powder coat paint colors (must choose one)						
		#217105 - Des #217150 - Ora #217107 - Holl #217127 - Fre #217102 - Silv #217101 - Ser	nge yberry Red nce Green er Hammer		//= // / / / / / / / / / / / / / / / /			
•	We		ed edges h local reinforcem less steel legs wit		able feet			

SHORT FORM SPECIFICATIONS:

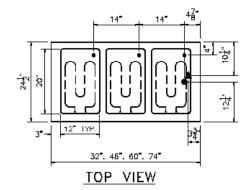
Duke AeroServ Serving Systems - Hot Food Units - Electric . Top shall be constructed of 20 gauge, 300 Series stainless steel. Edges on all sides and ends to be flanged down 2" against body. Top of unit shall have die-stamped beaded openings, each 12" x 20". Body and shelves shall be formed of powder coated paint grip steel or stainless steel, with integrally flanged or channeled edges for rigidity and structural strength. Each body individually welded together with local reinforcements as required. Stainless steel heat wells have 3/4" drain with copper manifolds and brass valves. Each sealed well compartment to have 750, 900 or 1200 watt electric element. Unit shall be wired to operate on 120, 208 or 240 volt, single phase AC current, as ordered. Each section shall be controlled by infinite switch. 6" polished stainless steel legs to be furnished. Must add "PG" to model number for Paint Grip Bodies, "SS" for Stainless steel bodies.


aero5erv

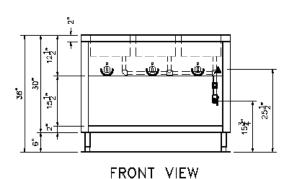
AEROSERV SERVING SYSTEMS

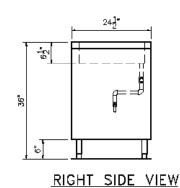
Hot Food Units - Electric

- □ *E302-25* 2 top openings
- **□** *E303-25* 3 top openings
- **□** *E304-25* 4 top openings
- **□** *E305-25* 5 top openings









DIMENSIONS:

FREIGHT CLASS: 150

	Depth		Width		Height			Cube	Weight	
Model	in	cm	in.	cm	in.	cm	Top Openings	ft. crated	lbs	kg
E302-25	32	81.3	24-1/2	62.2	36	91.4	2	28.6	220	110.0
E303-25	46	116.8	24-1/2	62.2	36	91.4	3	39.1	284	129.1
E304-25	60	152.4	24-1/2	62.2	36	91.4	4	49.6	349	158.6
E305-25	74	188.0	24-1/2	62.2	36	91.4	5	60.1	419	190.5

ELECTRICAL SPECIFICATIONS

	120 Vo	lt - 750 wat	element	208 Vo	lt - 900 wat	t element	240 Volt - 1200 watt element			
Model	watts	amps	NEMA	watts	amps	NEMA	watts	amps	NEMA	
E302-25	1500	12.5	5-15	1800	8.7	6-20	2400	10.0	6-20	
E303-25	2250	18.8	L5-30	2700	13.0	6-20	3600	15.0	6-20	
E304-25	3000	25.0	5-50	3600	17.3	L6-30	4800	20.0	L6-30	
E305-25	3750	31.3	5-50	4500	21.6	L6-30	6000	25.0	6-50	

Duke

"Your Solutions Partner"

DUKE MANUFACTURING CO. 2305 N. Broadway St. Louis, MO 63102

800.735.3853 Toll Free 314.231.5074 Fax www.dukemfg.com

06/08 Printed in U.S.A © 2008, Duke Manufacturing Co.