

and Griddle Top



Model Numbers

IR-G24T-E IR-4-E IR-G24T-E-XB IR-4-F-XB



(229 mm) sealed round plate elements with easy to clean flat surface.



Thick steel polished griddle plate for even heating across . the entire surface.



5.3 KW element provides even heating throughout the oven cavity.



Large 5" (127 mm) stainless steel landing ledge for convenient plating.



Durable cast aluminum with a Valox™ heat protection grip.



ROUND PLATE ELEMENTS - 2 KW round plate elements with easy-to-clean flat surface.

- Provides a solid flat surface for fast, even heating.
- Plates are 9" (229) diameter for maximum pan contact.
- Solid top prevents spills from entering unit making clean-up easy.
- Infinite heat controls for maximum cooking flexibility.

GRIDDLE TOPS - Highly polished griddle plate provide even heat across entire surface.

- 3 KW serpentine elements located under entire griddle plate.
- Thermostat maintains selected temperature during peak hours.
- 4" (102 mm) wide grease gutter and large grease can with 1 gallon (3.8 L) capacity.

SPACE SAVER OVEN - High performance 5.3 KW element provides even heating throughout the oven interior.

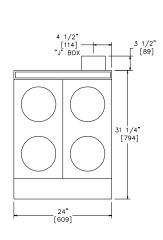
- Unique baffle above the element distributes heat flow to provide even cooking temperatures throughout the oven.
- Splatter screen protects the element from spills.
- Space saver oven interior accommodates standard 18" x 26" (457 x 660 mm) sheet pans
- Oven is 20" w x 26" d x 14" h (508 w x 660 d x 356 h mm).
- Heavy duty thermostat with temperature range from 150°F to 500°F (65°C to 260°C).
- Porcelainized sides, rear, deck and door lining.
- Stamped inner door liner provides extra strength while optimizing heat retention.
- One chrome oven rack is included.

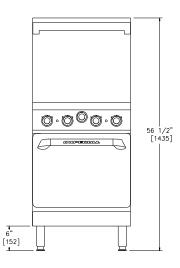


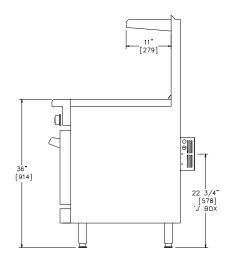


and Griddle Top









24" ELECTRIC RANGES

TOP	MODEL	COOK TOP DESCRIPTION	OVEN WIDTH	SHIP (KW)	WEIGHT LBS
	IR-4-E	4 Round Plates	20" (508 mm)	(210)	465
	IR-4-E-XB	4 Round Plates	N/A	(184)	405
	IR-G24T-E	24" Griddle Top	20" (508 mm)	(225)	495
	IR-G24T-E-XB	24" Griddle Top	N/A	(197)	435

Measurements in () are metric equivalents

- "XB" specifies Open Cabinet Base

EXTERIOR

- Stainless steel front, sides, backguard, shelf, landing ledge and kick plate
- Welded and polished stainless steel seams
- Large 5" (127 mm) stainless steel landing ledge
- Control knobs are durable cast aluminum with a heat protection grip
- 6" (152 mm) heavy duty legs with adjustable feet
- One year parts and labor warranty

DIMENSIONS	CRATED DIMENSIONS	
24" w x 31-1/4" d x 36" h*	26-1/2" w x 39" d x 35" h	
(610 x 794 x 914 mm)	(673 x 991 x 889 mm)	
* to cooktop		

CLEARANCE REQUIREMENTS

For use only on non-combustible floors. Legs or casters are required for non-combustible floors; or 2" (51 mm) overhang is required when curb mounted. Provide 0" clearance from non-combustible surfaces and 6" (152 mm) from combustible surfaces.

24" WIDE	RANGES ELEC	TRICAL RE	QUIREME	ENTS
Model	Total KW	Volts	Ph	Amps
IR-4-E	13.3	208	1	64
	13.3	208	3	38
	13.3	240	1	56
	13.3	240	3	33
	13.3	480	3	17
IR-4-E-XB	8	208	1	39
	8	208	3	23
	8	240	1	24
	8	240	3	25
	8	480	3	13
IR-G24T-E	11.3	208	1	55
	11.3	208	3	31
	11.3	240	1	48
	11.3	240	3	28
	11.3	480	3	14
IR-G24T-E-XB	6	208	1	29
	6	208	3	17
	6	240	1	25
	6	240	3	15

- Available in 208 and 240 volts, 1 and 3 phase Please indicate at time of order

OPTIONS AND ACCESSORIES

- 6" (152 mm) or 11" (279 mm) stainless steel stub back, in lieu of standard backguard
- Chrome griddle top
- Reinforcement channels for mounting cheesemelter or salamander
- Extra oven racks
- 6" (152 mm) casters
- 480 volts, 3 phase



13



1128 Sherborn Street Corona, CA 92879 800.343.7790 Ph: 951.281.1830 Fx: 951.281.1879 www.imperialrange.com