

JOB:	
ITEM NO: _	

INSULATED STAINLESS STEEL RADIANT HOT CABINET MODEL 500-HH-SS-DE

FEATURES AND BENEFITS:

- Fully insulated cabinets keep prepared foods at serving temperatures.
- Powerful, yet efficient, 900 Watt heating system maintains the right temperature to properly hold products. Heats up to 200°F. (93°C.).
- Simple LED electronic digital display to ensure holding at precise food temperature.
- Internal frame in body and doors maintains structural rigidity.
- Safety-conscious anti-microbial latches protect against spreading germs.
- Stainless steel construction throughout for ease of cleaning.
- Insulated field reversible doors for flexibility. Standard with right hand hinging; left hand hinging available upon request.
- Magnetic latches for "easy open"; twist-lock catch secures doors during transport. Latches and hinges mounted inboard.
- Wire pan supports are removable for easy cleaning and hold 12" x 20" pans on 1-3/8" centers.
- Heavy duty 2-1/2" swivel casters, two with brakes, that provide mobility when fully loaded.



500-HH-SS-DE



Easy-to-operate electronic controls with LED digital display to ensure holding at precise food temperature.

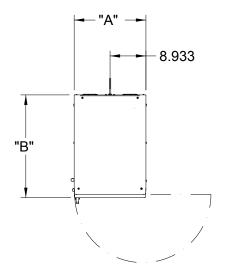
ACCESSORIES and OPTIONS (Available at extra cost):

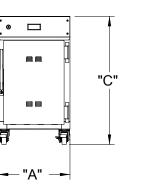
- Key Lock Handles
- Corner Bumpers
- Perimeter Bumper
- Door Window
- Various Caster Options
- 240 Volt Service
- Various Interior Rack Options

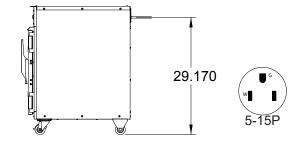
See page B-30 for accessory details.



Page B-11.8 Aug., 2019







PAN			DIM "A"	DIM "B"	DIM "C"	INSIDE DIMENSIONS				WEIGHT
CAP	SIZE		WIDTH	DEPTH	HEIGHT	WIDTH	DEPTH	HEIGHT	1	ACT.
F	12 x 20 x 2-1/2	IN	17-7/8	27-1/8	32-1/16	13-1/2	21-1/2	20	LBS	115
Э	305 x 510 x 65	MM	454	686	813	344	546	508	KG	52
0	12 x 20 x 4	IN								
	CAP 5	CAP SIZE 5 12 x 20 x 2-1/2 305 x 510 x 65	CAP SIZE 12 x 20 x 2-1/2 IN 305 x 510 x 65 MM	CAP SIZE WIDTH 5 12 x 20 x 2-1/2 IN 17-7/8 305 x 510 x 65 MM 454	CAP SIZE WIDTH DEPTH 5 12 x 20 x 2-1/2 IN 17-7/8 27-1/8 305 x 510 x 65 MM 454 686	CAP SIZE WIDTH DEPTH HEIGHT 5 12 x 20 x 2-1/2 IN 17-7/8 27-1/8 32-1/16 305 x 510 x 65 MM 454 686 813	CAP SiZE WIDTH DEPTH HEIGHT WIDTH 5 12 x 20 x 2-1/2 IN 17-7/8 27-1/8 32-1/16 13-1/2 305 x 510 x 65 MM 454 686 813 344	CAP SiZE WIDTH DEPTH HEIGHT WIDTH DEPTH 5 12 x 20 x 2-1/2 IN 17-7/8 27-1/8 32-1/16 13-1/2 21-1/2 305 x 510 x 65 MM 454 686 813 344 546	CAP SIZE WIDTH DEPTH HEIGHT WIDTH DEPTH HEIGHT 5 12 x 20 x 2-1/2 IN 17-7/8 27-1/8 32-1/16 13-1/2 21-1/2 20 305 x 510 x 65 MM 454 686 813 344 546 508	CAP SIZE WIDTH DEPTH HEIGHT WIDTH DEPTH HEIGHT 5 12 x 20 x 2-1/2 IN 17-7/8 27-1/8 32-1/16 13-1/2 21-1/2 20 LBS 305 x 510 x 65 MM 454 686 813 344 546 508 KG

When ordering bumpers, add 2" to overall dimensions.

CABINETS:

- Bodies: 22 ga. outer and 18 ga. inner stainless steel compartments.
- Reinforcements: Internal framework of channels, 1 x 3/4 x .125.

305 x 510 x 105 MM

• Insulation: Fiberglass, thermal conductivity (K factor) is .23 BTU/ ft HR $^\circ$ F (.04 w/mK) at 75°F. 1-1/2" in top, bottom and walls, 1" in doors.

BASE:

- One piece construction, .060 stainless steel.
- Casters: 2-1/2" dia. swivel, modulus tires, 1-1/4" wide, load cap. 140 lbs. each, temp. range -45°/+180°F, Delrin bearings. Front casters equipped with brakes.

DOORS:

- Field reversible.
- Formed 22 ga. stainless steel.
- Latches: Chrome plated zinc with composite handle, magnetic type; mounted inboard.
- Transport knob.
- Hinges: Heavy duty chrome plated zinc; mounted inboard.
- Gaskets: Perimeter type, silicone.
- Vents: Adjustable.

PAN SLIDES:

• Wire rack with .312 dia. wire vertically and .250 dia. wire horizontally. Nickel chrome plated steel spaced on 1-3/8" centers.



Scan QR code to view Spec Sheet, Operating Manual, Wiring Diagram or to call Customer Service.

If you need a QR reader visit your App Store on your Smartphone or Tablet.

CRES COR®

5925 Heisley Road • Mentor, OH 44060-1833 Phone: 877/CRESCOR • Fax: 440/350-7267 www.crescor.com © Crescent Metal Products, Inc. 2018 All rights reserved.

HOT UNIT COMPONENTS:

- Thermostats: Solid state digital display control, room ambient to 200°F (93°C).
- Switches: ON-OFF push button type.
- Power cord: Permanent, 6 ft., 14/3 ga. with right angle plug.
- Heaters(3): 300 Watts each.
- Vent fans.

POWER REQUIREMENTS:

• 900 Watts, 120 Volts, 60 Hz., single phase, 7.5 Amps., 15 Amp. service.

SHORT FORM SPECIFICATIONS

Cres Cor Insulated Hot Stainless Steel Cabinet Model 500-HH-SS-DE. Outer liner of 22 ga., stainless steel, inner liner of 18 ga. stainless steel, reinforced with channel frame. 1-1/2" Fiberglass insulation in walls, top and bottom; 1" in door. Welded and finished. (3) 300 Watt inner wall heaters, 120 volts. Removable pan supports for 12" x 20" pans spaced on 1-3/8" centers. 2-1/2" swivel modulus casters, Delrin bearings. Load capacity 140 lbs. each. 2-Year Parts / 1-Year Labor warranty. Provide the following accessories: ______ CSA-US, CSA-C, CSA to NSF4 listed.

In line with its policy to continually improve its products, CRES COR reserves the right to change materials and specifications without notice.