

Combi steamer

Project
Item
Quantity
FCSI section
Approval
Date

Model

Convotherm 4 easyTouch

- easyTouch
- 7 Shelves

- Electric
- Injection/Spritzer
- Right-hinged door



Key features

- ACS+ operating modes: Steam, combi-steam, hot air
- ACS+ extra functions:
- Crisp&Tasty 5 moisture-removal settings
- BakePro 5 levels of traditional baking
 - HumidityPro 5 humidity settings
 - O Controllable fan 5 speed settings
- easyTouch 9" full-touch screen
- ConvoClean+ fully automatic cleaning system with eco, regular and express modes - with optional single-dose dispensing
- Ethernet interface (LAN)
- HygienicCare
- USB port integrated in the control panel
- TriColor indicator ring indicates the current operating status
- Steam generated by injecting water into the cooking chamber
- Right-hinged door

Standard features

- ACS+ (Advanced Closed System +) operating modes:
 - Steam (86-266°F) with guaranteed steam saturation
 - Combi-steam (86-482°F) with automatic humidity adjustment
 - O Hot air (86-482°F) with optimized heat transfer
- HygienicCare food safety provided by antibacterial surfaces:
 - easyTouch control panel
 - Door handle and recoil hand shower
- easyTouch user interface:
 - 9" full-touch screen
 - Press&Go automatic cooking with guick-select buttons
 - TrayTimer oven-load management for different products at the same time
 - Regenerate+ flexible multi-mode retherm function
 - ecoCooking energy-save function
 - Low-temperature cooking / Delta-T cooking
 - Ocok&Hold cook and hold in one process
 - 399 cooking profiles each containing up to 20 steps
 - On-screen help with topic-based video function
 - Start-time preset
- Multi-point core temperature probe
- Door handle with safety latch and slam function
- Data storage for HACCP and pasteurization figures
- Preheat and Cool down function

Options

- Steam and vapor removal built-in condenser
- Disappearing door more space and added safety (details see on page 2)
- Grill version with grease management
- ConvoSmoker built in food-smoking
- Marine version (see separate data sheet)
- Available in various voltages
- Sous-vide probe, external connection
- Core temperature probe, external connection

Accessories

- ConvoLink HACCP and cooking-profile management PC software
- ConvoVent 4 condensation hood with integrated grease filter
- ConvoVent 4+ condensation hood with integrated grease and odor filter
- Signal tower indicates the operating status from a distance
- Banquet system (optionally as a package or individually): Plate rack, mobile shelf rack, transport trolley, thermal cover
- Equipment stands in various sizes and designs
- Racks for cooking and baking
- Stacking kits
- Cleaning products for the fully automatic ConvoClean+ cleaning system and the semi-automatic cleaning system



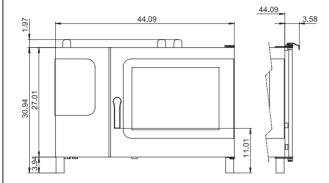


Dimensions

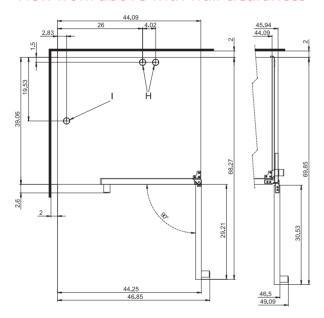
Weights

Views

Front view



View from above with wall clearances



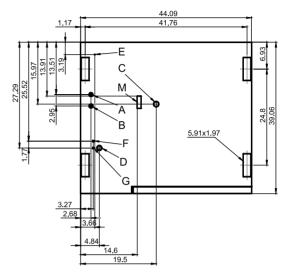
Installation requirements

Inclination

Max. absolute appliance inclination during max. 2° (3.4%) operation*

*Adjustable appliance feet as standard.

Connection positions



- **A** Water connections (for water injection)
- **B** Water connections (for cleaning, recoil hand shower)
- C Drain connection (2" I. D.)
- **D** Electrical connection
- **E** Electrical ground
- F Rinse-aid connection
- **G** Cleaning-agent connection
- H Air vent (2" I. D.)
- I Ventilation port
- M Safety overflow 3.2" x 1"

Dimensions and weights

Dimensions including packaging

Width x Height x Depth 53	" x 39.8" x 44.9"
Weight	
Net weight without options* / accessories	366 lbs
Packaging weight	66 lbs
Safety clearances**	
Rear	2 "
Right (right-hinged door)	2 "
Right (disappearing door pushed back)	5 "
Left (18" clearance recommended for service)	2 "
Top***	20"

^{*}Max. weight of options: 42 lbs.

^{**}Minimum clearance from heat sources: 20".

^{***}Depends on the type of exhaust system and the ceiling's characteristics.



Capacity

Electrical specifications

Water

Loading capacity

Max. number of food containers		
[Unit has 7 shelves, shelf spacing 2.68"	max.]	
Steam table pans (12"x20"x1")	12	
Steam table pans (12"x20"x2.5")	12	
Full size wire racks (20"x26")	6	
Full size sheet pans (18"x26")	6	
Half size sheet pans (13"x18")	12	
Frying baskets (12"x20")	12	
Plates (optional plate rack)	27	
Max. loading weight		
Per combi steamer	132 lbs	
Per shelf	33 lbs	

Electrical supply

• • •	
208V 3PH 60Hz / 240V 3PH 60Hz *	
Rated power consumption	15.9 / 21.0 kW
Rated current	44.1 / 50.6 A
Power supply wire gauge	6 AWG
Conductor insulation rating	194°F / 90 °C
440V 3PH 60Hz / 480V 3PH 60Hz *	
Rated power consumption	16.3 / 19.3 kW
Rated current	21.4 / 23.3 A
Power supply wire gauge	8 AWG
Conductor insulation rating	194°F / 90 °C
When using the ConvoSmoker option, the only available voltage options are:	
208V 3PH 60Hz *	
Rated power consumption	15.9 kW
Rated current	44.1 A
Power supply wire gauge	6 AWG
Conductor insulation rating	194°F / 90 °C
240V 3PH 60Hz *	
Rated power consumption	21.0 kW
Rated current	50.6 A
Power supply wire gauge	6 AWG
Conductor insulation rating	194°F / 90 °C
* Prepared for connection to an energy optimizing	system.

Water connections

Water supply	
Water supply	Two 3/4" I. D. GHT-M (garden hose adapter). The appliance is designed for a permanent hookup to the water supply that uses a connecting hose with a minimum diameter of 1/2"
Flow pressure	22 - 87 PSI / 1.5 - 6 bar
Drain	
Drain version	Permanent hookup (recommended) or funnel waste trap
Туре	2" I. D. (comes elbow-shaped as standard)
Slope for drainpipe	min. 3.5% (2°)

Water quality

Water	connection	A* for water injection	•

General requirements	Drinking water, typically treated

water

(install a water treatment system if

necessary)

TDS 70 - 125 ppm

Hardness 70 - 125 ppm (4 - 7 gpg)

Water connection B* for cleaning, recoil hand shower

General requirements Drinking water, typically untreated

water

TDS 70 - 360 ppm

Hardness 70 - 360 ppm (4 - 21 gpg)

Water connections A, B*

pH value	6.5 - 8.5
Cl ⁻ (chloride)	max. 60 ppm
Cl ₂ (free chlorine)	max. 0.2 ppm
SO ₄ ²⁻ (sulfate)	max. 150 ppm
Fe (iron)	max. 0.1 ppm
SiO ₂ (silica)	max. 13 ppm
NH ₂ Cl (monochloramine)	max. 0.4 ppm
Temperature	max. 104°F / max. 40°C

^{*} See connection positions diagram, p. 2.

NOTICE: The owner/operator/purchaser must ensure that the water quality requirements are met. Otherwise the original equipment warranty is void.



Emissions

Water consumption

Accessories

Emissions

Heat emission	
Latent	3400 BTU/h
Sensitive	4300 BTU/h
Drain temperature	max. 140°F / 60°C
Decibel rating	max. 70 dBA

Water consumption

Water connection A*	
Average consumption for cooking	1.35 gph
Required flow rate	0.16 gpm
Water connections A, B	
Water connections A, B Average consumption for cooking**	2.01 gph

^{*}Values intended as guide for specifying the water treatment system.

ACCESSORIES

(For more detailed information, please refer to the Accessories brochure.)

Stacking kit

Combinations allowed	6.20 on 6.20
(electrical appliances only)	6.20 on 10.20

ConvoVent 4 condensation hood*

Electrical supply	
120V 1PH 60Hz	
Dimensions / Weight without packaging	
Width	44.17"
Depth	50.59"
Height	9.45"
Weight	212 lbs
Top safety clearance**	20"

^{*}Special condensation hoods are available for use with stacking kits.

ConvoVent 4+ condensation hood*

Electrical supply		
120V 1PH 60Hz		
Dimensions / Weight without packaging		
Width	44.17"	
Depth	50.59"	
Height	14.69"	
Weight	262 lbs	
Top safety clearance**	20"	

^{*}Special condensation hoods are available for use with stacking kits.

Please note:

- Please refer to the Installation manual for further technical data and for instructions on installation and setup.
- Convotherm reserves the right of design improvement or modification, as warranted.
- There are numerous federal, national and local laws, regulations and standards. It is the responsibility of the owner and installer to observe these laws, regulations and standards (e.g. fire regulations and health and safety standards).
- Convotherm combi steamers are built to comply with the applicable standards for manufacturers.

978832_03 ENG_US 01/15. © 2015 Manitowoc. Please note that the product is being continuously improved and that, as a result, these specifications are subject to change without notice

^{**}Incl. water required for cooling the wastewater. NOTICE: See connection positions diagram, p. 2.

 $[\]ensuremath{^{**}}\xspace$ Depends on the type of exhaust system and the ceiling's characteristics.

^{**}Depends on the type of exhaust system and the ceiling's characteristics.